4070 CX LP 4070 CX 4070 CXT





Impressive power – superior performance.

Professional support for farmer and farm.



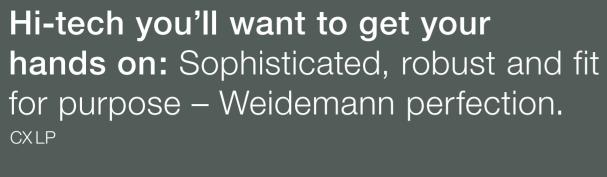








CARRYING ON MAKES SENSE: WITH GROWTH THAT GENERATES OPPORTUNITY.



A workplace that is home from home. Total yourself with tow access steps on either side of the machine and a comfort seat that you adjust to your body waight and height. And not leads, enjoy the space and viability from every angle.

Robust kinematics deliver enormous lift and break-out forces—thanks to type mapping and viability from every angle.

Robust kinematics deliver enormous lift and break-out forces—thanks to type mapping and kinematics that provide short and difficult work cycles. Load and unload in extremely swift cycles.

Swap proven attachments without leaving the cab. The standard propriatell coloring system is a feed in extremely swift cycles.

Diversity in specifications. Customize your machine to your specific requirements and wishes: Choose engine, cab, tyres and attachments. It is always your bespoke Weidemann.

Impressive lift heights from a compact build.

The cranked boom offers an extremely high load rating and extra rigidity that add to the precision of your work. Operator view of the raised attachment is always excellent. As such, filling high-sided trailers becomes easy.

Sure-footed in every respect. Their extremely low centre of gravity gives all Weidemann machines their unfailing stability. All four wheels stay firmly in touch with the ground and the pivoting articulation ensures maximum traction.







4070CXLP

4070CX

4070CXT

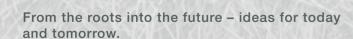
Business class operation: Leaders by performance and example.

- 1 Joystick for robust and well-conceived machine control. The joystick is ergo-
- 2 Sunblind adjusts in steps. A relief when effective protection from blinding and attachment and area of work. A detail
- 3 Maintenance, service, value retention. Buyers who opt for a Weidemann
- 4 Engine, hydraulic system and electrics are readily accessible. Finish all routine









What began as a helper in livestock buildings developed into the skid-steer loader and Weidemann Hoftrac®, then growing into a large family of compactly built, articulated and extremely manoeuvrable machines.

The LP version is a Weidemann development that stands out for its exceptionally low profile. This design combines the initial Hoftrac® concept with the new and powerful qualities of a wheel loader.



The massive and protruding rear weight gives protection from damage and provides a counterweight when handling

heavy loads. The cantilever design with recessed tail lights provides optimum protection to the entire rear end.



The backbone of Weidemann design is its legendary pivoting articulation. Weidemann wheel loaders keep all four wheels firmly on the ground. In every situation. In any terrain. And with the front and rear sections of the machine pivoting independently of each other, they offer modulated control in rough terrain. You benefit from maximum traction. No power is lost.



Choose for yourself: They're both as superb as each other.

CX, CXT



Compact build and superior lift height – a forward-looking connection. The boom is cranked. So, when raised it still offers an unhindered view of the attachment and the material.

Swap attachments from the cab. Hydraulic attachment is standard specification. The wide variety of

attachments gives you maximum productive flexibility.



Ergonomically-designed cab environment and maximum operator safety. The operator and his needs and safety are our foremost concern.

Amazing lift heights. Though compact in design and low in profile, these machines have no difficulty in filling even high-sided trailers and stacking material accurately at great heights.

Low centre of gravity and the Weidemann pivoting articulation for absolute stability, impressive agility and full traction in any building.

Customized machine configuration. Every Weidemann wheel loader is customized to your individual requirements. You select the engine, the type of cab, the tyres and attachments that suit your needs and wishes.




4070CXLP

4070CX

4070CXT

Programmed to boost yields, designed for your comfort.



When we design a machine, we start on the inside. Because it is only when the human operator sees that care has gone into providing him with a suitable workplace that he becomes fully motivated.

The 4070 series is a premium loader ... and that's exactly how its driver experiences it. Because it is highly agile (despite its size), makes optimum use of its power and affords the operator effortless control of machine and kinematics. And because you sense how much thought has been given to the person who is expected to do a perfect job with it.

So in addition to the technical superiority, you have yet another decisive factor: the belief of the driver that he has a very special workplace. Every day.



- 1 Vibration-damped workplace. The machine absorbs vibrations and shock loads to protect your health and keep you relaxed and concentrating during those long hours of work.
- 2 Hydraulically pre-controlled joystick. The joystick is ergonomic, practical and clear, offering single-handed and modulated control of direction of travel and all kinematics without fatique.
- 3 The ergonomic experience of space. Plenty of legroom, neatly grouped combination instruments and the comfortable operator seat combine to make the best possible arrangement. A workplace that gives the best possible support.
- 4 Side-folding modules. Enjoy easy and unhampered access to engine, hydraulic system and electrics for effortless routine checks and servicing.

The massive and protruding rear weight gives protection from damage and provides a counterweight when handling heavy loads. The cantilever design with recessed taillights provides optimum protection to the entire rear end – especially in confined space.





Prestigious provenance: A tradition of superiority.



An idea that has always been true to itself.

Your Weidemann is a specialist. It is made in Germany, in one of the most modern manufacturing plants in Europe. Today, more than ever, it is what it always was a multitalent that has grown up in an agricultural background. Practical, robust and durable.

A helper you can depend on like on a good neighbour. That's its product personality. And its quality.

Weidemann factors:

- · Easy and confident handling via joystick.
- · Low front end for unobstructed view of attachments.
- · Full capacity and efficiency.
- · Compact build.

Powerful external services: The well-designed and well-proven mast with Z-kinematics in combination with powerful hydraulics delivers enormous lift and break-out forces. A true power combination. Move the material without effort and deposit it precisely where you want it.

1 Crowding with plenty of power.



2 Dumping effectively and fast.







Obviously more than complete: Top models of the extra class.



Sure it's convenient. Simply drive up to the attachment, pick it up hydraulically without leaving the cab and lock / unlock while you watch. Work is so much easier now.

You never know what tomorrow will bring. The 4070 series is ready for any challenge.

Keeping abreast of advances in technology and often being one step ahead – developments in and around agriculture and its associated industries set the pace for future success.

In the specifications for this top model, we have taken into account many recent and forecast uses and have laid down the technical groundwork for them. We've done this by clearly focusing on the way that our customers are boosting their output in this segment. And we can say with justifiable pride that we have given of our best.

LIFT HEIGHT? A BUMPER.

"I just wouldn't be able to manage any more without the extraordinary lift height I get from my 4070. We use the machine every day, so it clocks 1,000 hours every year."

B. Asmussen, Germany Dairy farmer





Maintenance, service, value retention. Buyers who opt for a Weidemann machine opt for high dependability. Every day. For peace of mind.







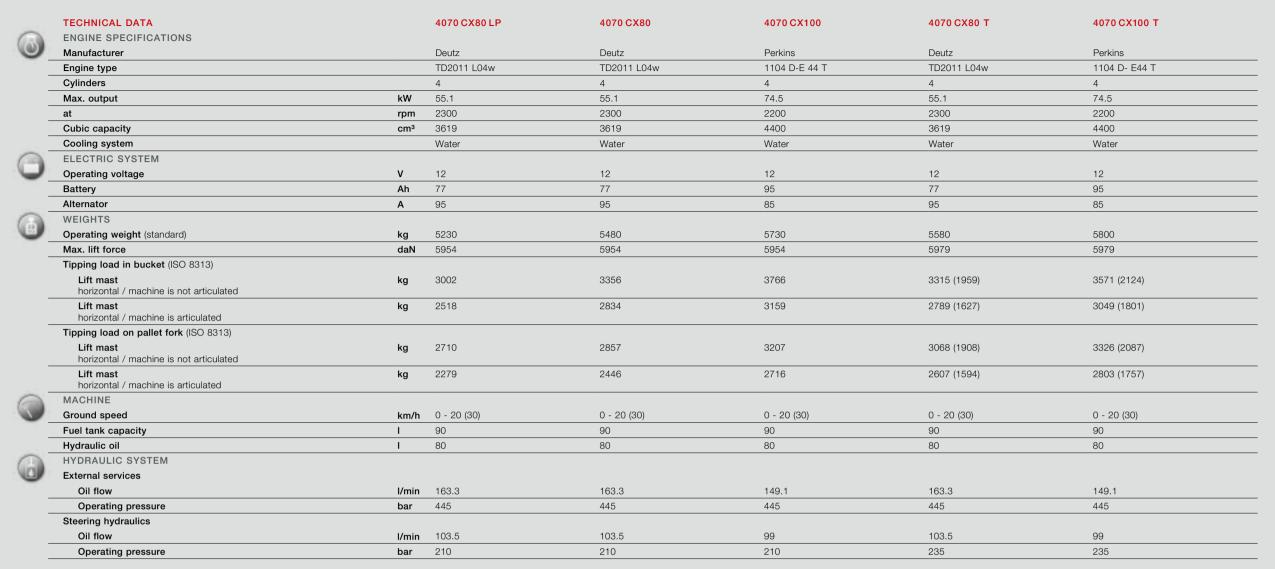
THE INCH-BRAKE PEDAL TRANSFERS ALL POWER TO THE HYDRAULIC CIRCUIT THAT OPERATES THE BOOM.



Inch-brake pedal. Using only one pedal for inching significantly reduces wear on the brake and increases precision at any moment – also when handling high loads.





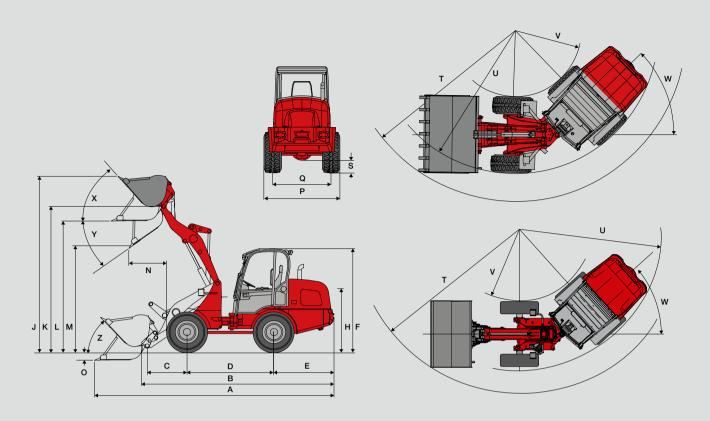


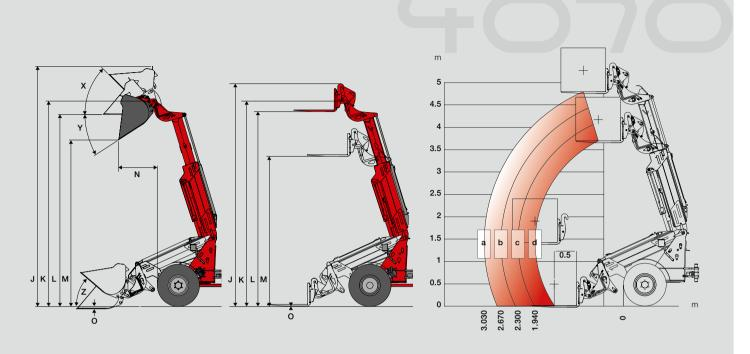
All technical data in this brochure refer to series models that have been tested under operating conditions typical of Central Europe and describe their standard functions. Specifications and their modes of functionality as well as accessories listed in this brochure depend on the individual model and on the options available with a particular product as well as the statutory requirements of the country of sale. Illustrations used in this brochure may show products that have not been mentioned or that are not available as series production machines. The descriptions, illustrations, weights and technical data published herein are non-binding in nature and represent the technical status at the time the document went to press. Because of ongoing development, we reserve the right to make changes, without prior notice, to the design, specification, visual appearance and technology of our products. Should you require special functions that would be available only by using additional components and/or under special circumstances, please feel free to contact us. We will be happy to answer any questions you may have and to provide further information regarding whether and under what conditions applying to the product and the target environment such special functions might be feasible. If you have any concerns about the load capacity or operation of our products in certain working conditions or environments, we recommend that you perform a test run under controlled conditions. Despite meticulous attention to detail, we cannot exclude the possibility that our products may not conform to illustrations or stated dimensions, or that errors may have occurred in calculation or during printing, or that the information given here may be incomplete. Consequently, we do not accept liability for the accuracy or completeeness of the information supplied in this prochure. All matters relating to our product warranty are contained within our General Terms and Conditions is excluded.



0	STANDARD SPECIFICATION	4070 CX LP	4070 CX	4070 C
	DRIVELINE			
	Hydrostatic four-wheel drive	•	•	•
_	PA1422 planetary axle	•	•	•
_	Pto gearbox and driveshaft	•	•	•
	12.5 - 20 AS ET0 tyres incl. reversible rims	•	•	•
	100 % diff lock in front and rear axles electro-hydraulic engagement	•	•	•
_	HYDRAULIC			
	Single-handed control with float position next to the seat on the right	•	•	•
	Joystick	•	•	•
	Pressureless return line	0	0	•
	Hydraulic oil cooler	•	•	•
	Hydraulic connector DN12 at front	•	•	•
_	Hydraulic quick-fit system for attachments	•	•	•
_	Counter balance valves	0	0	•
_	Fully hydraulic pivoting articulation	•	•	•
	CAB			
	Canopy with restraint system ROPS/ROPS certified	•	-	-
_	Comfort cab with heating and ventilation system, side-tilt cab, ROPS/FOPS certified	-	•	•
	Wipers on front and rear windows	•	•	•
	Full suspension comfort seat with seat belt	•	•	•
	Adjustable steering wheel	•	•	•
	Work lights front and rear	•	•	•
	Fuel gauge	•	•	•
	Hour meter	•	•	•
	Lights	0	•	•
	German MOT expertise for road travel	0	•	•
	OTHER EQUIPMENT			
	Battery cut-off switch	•	•	•
	Electric socket at front	0	0	•

StandardOption





DIN	MENSIONS mm	4070 CX LP	4070 CX	4070 CX T	
Α	Overall length incl. standard bucket	5968	5947	6255 (6270)	
В	Overall length excl. bucket	4825	4784	5200	
С	Axle middle to bucket pivot pin	990	990	1245	
D	Wheelbase	2150	2150	2190	
Е	Rear overhang	1520	1500	1520	
F	Height over canopy	2404	_	-	
	Height over cab	-	2610	2610	
Н	Seat top height	1341	1571	1571	
J	Overall working height	4385	4387	5904 (5476)	
K	Max. height at bucket pivot pin	3612	3640	5050	
L	Unloading height*	3248	3276	4722 (4792)	
М	Dump height*	2570	2662	4055	
N	Reach at M*	963	934	955	
0	Bucket digging depth*	210	150	57 (0)	
Р	Overall width	1750	1750	1750	
Q	Track width	1420	1420	1420	
S	Ground clearance	315	320	320	
Т	Maximum radius*	4213	4146	4440	
U	Outer radius	3527	3527	3824	
٧	Inner radius	1688	1688	1954	
W	Articulation angle	44°	44°	42°	
Х	Roll back angle at max. lift height	49°	49°	45°	
Υ	Max. dump angle*	35°	35°	33°	
Z	Roll back angle at ground level*	45°	45°	41°	

LOAD CAPACITY DIAGRAM kg		4070 CX100 T
a	957	1054
b	1066	1174
c	1363	1465
d	1564	1682

Maximum permissible load to DIN EN 474-3.


4070 CX80 T wheel loader with LS991 boom and standard 12.5-20 tyres. 4070 CX100 T wheel loader with LS991 boom and standard 12.5-20 tyres. Safety factor is 1.67 for rough terrain and machine articulated to 42°.

WIDTH / REVERSED mm	4070 CX LP	4070 CX	4070 CX T
12.5 - 20 AS ET0	1750*	1750*	1750*
405/70 - 20 AS ET0	1840	1840	1840
500/45 - 20 AS ET0	1920	1920	1920
15.5/55 - 18 EM ET0	1780	1780	1780
405/70 - 18 EM ET0	1877	1877	1877
550/45 - 22.5 AS ET0	1980	1980	1980

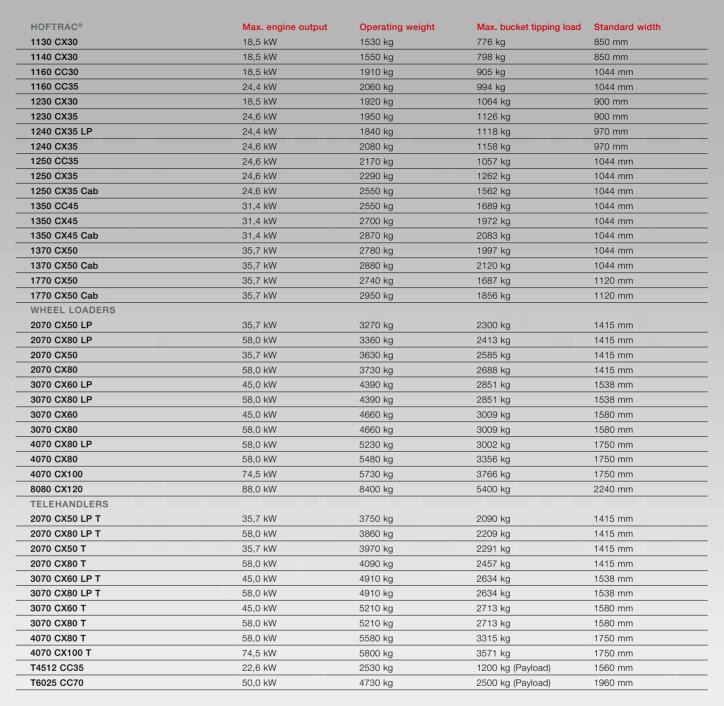
Specifications are subject to change without notice. We cannot be held liable for the accuracy of information supplied in this document. Liability will arise solely on the basis of the contractual agreement.

* 1800 mm earth bucket Figures in () reflect pallet fork attachment

* Standard specification











High-quality powder coat finish.

Honest quality through and through.







We consider it our ongoing mission to abide by our pledge to provide quality products and services:

Reliability, credibility, flexibility, innovation, quality and responsiveness.

Compact machines from Weidemann deliver in environments where our competitors will simply walk away. Our products impress by virtue of their quality, power, dependable hydraulics, compact dimensions, innovative technology, maximum productivity and operational reliability.

Weidemann GmbH

Mühlhäuser Weg 45–49 34519 Diemelsee-Flechtdorf Germany

Germany Tel. +49(0)5633 609-0 Fax +49(0)5633 609-666 info@weidemann.de www.weidemann.de