6020B Hydraulic Shovel





Engine (U.S. EPA Tier 4 Final)		
Engine Model	Cat® C32 A	CERT™
Gross Power – SAE J1995	771 kW	1,033 hp
Net Power – SAE J1349	761 kW	1,019 hp
Engine (Equivalent to U.S. EPA Tier 2)		
Engine Model	Cat C32 AC	ERT
Gross Power – SAE J1995	776 kW	1,040 hp
Net Power – SAE J1349	770 kW	1,032 hp

Bucket		
Standard Bucket Capacity – Backhoe	12.0 m ³	15.7 yd³
(Heaped 1:1)		
Operating Specifications		
Bucket Payload	22 tonnes	24 tons
Operating Weight	230 tonnes	254 tons

6020B Features

When we invited you to help us design the first B Series Cat Hydraulic Mining Shovel, you gave us three top priorities: Make it safe, keep it simple and make it reliable. We responded by developing the 6020B, a brand new, clean-sheet design that delivers the simplicity and reliability you desire, with valuable modern design features that set it apart from the competition:

- Safety-enhancing state-of-the-art operator's cab with class-leading visibility.
- Ready serviceability with a unique walk-through and exchangeable power module.
- Industry-leading efficiency with dedicated pump flow allocation technology.
- Quick field assembly via its modular design.

Contents

State-of-the-Art Operator's Cab	4
Adaptive Hydraulic System	6
Independent Oil Cooling System	8
Electronic Control System	9
Safety	10
Serviceability	12
Customer Support	14
Drive System	16
Emissions Technology	17
Cat MineStar™ System and Technology Solutions	18
Swing System	
Undercarriage	
Cat Buckets and Ground Engaging Tools	
Machine Structures	
Loading/Hauling Efficiency	
Expanded Offerings with	
Specialty Solutions	26
Sustainability	28
Specifications	29
Optional Equipment	34
Notes	35





You need a shovel that works. A simple, durable digger that gets the job done efficiently and safely. The Cat 6020B is engineered from the ground up with ease of use in mind. It's easy to assemble, easy to learn, easy to operate and easy to maintain. So you can concentrate on running a safe, productive operation. The new Cat 6020B. It's not complicated.


State-of-the-Art Operator's Cab

Protecting and Supporting Your Most Important Asset: the Operator











Optimizing Operator Situational Awareness with Class-leading Cab Visibility

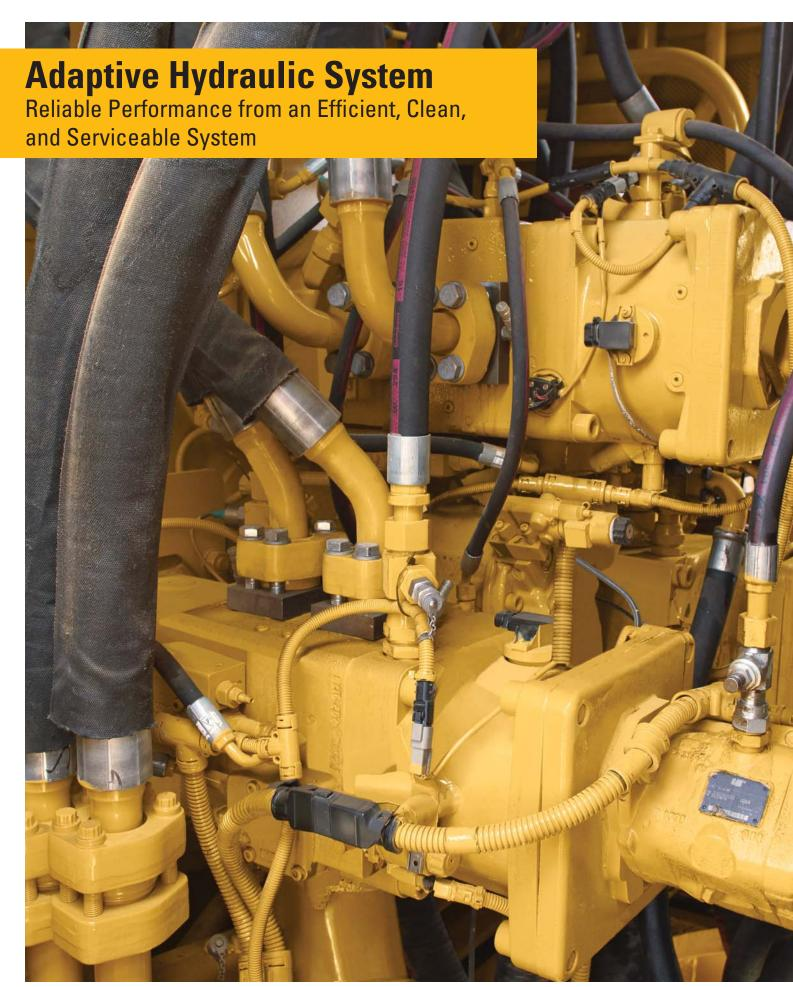
- Direct view of tracks, while seated in the operator's station, via floor window for safe and easy machine repositioning and underfoot obstacle avoidance.
- Safe machine positioning and truck loading via large windshield and side windows.
- Multiple strategically positioned and high-powered LED lights for maximum illumination of the digging area in dark conditions.
- Heavy-duty wiper ensures good visibility in inclement weather conditions.

Supporting Peak Operator Performance with Enhanced Training Capability

- First in class and patented three-seat design with unobstructed view of digging environment from all seats.
- Elevated observer's work station, positioned behind the operator seat, provides space for a laptop and great visibility of the operator station and the digging environment.
- Dual in-cab emergency stop buttons easily accessible from both trainer seats and operator station.

Maximizing Operator Alertness and Effectiveness with Leading Comfort Features

- Extremely quiet and fully pressurized cab environment.
- Ergonomic operator seat and controls with armrest adaptable to operator preference.
- 10 inch touch-screen display includes troubleshooting aids and machine documentation.
- Extensive in-cab air distribution via powerful HVAC unit and multiple, optimally positioned, vents.
- Cab module supported with rubber mounts for shock absorption.
- Electro-servo control system ensures no hydraulic lines are present in the cab for a clean, quiet, and odorless environment.



The revolutionary Adaptive Hydraulic System combines industry-leading and patent-pending dedicated pump-flow allocation technology with proven Cat features like independent oil cooling and boom float to generate flow and pressure, without waste – providing a 20% fuel efficiency advantage.

Dedicated Pump-flow Allocation Technology

- There are six main pumps, comprised of three identical double pumps, supply cylinders, travel motors and swing motors. Each of these main pumps can be used for any cylinder function, with priority to swing and travel.
- Pump flow of each circuit is directly controlled by the position of the joystick, which maximizes the hydraulic efficiency of the engine and dramatically reduces load factors.
- No oil flow must be throttled
- No high-pressure oil is returned to the tank
- Pump flow allocation can be supplied simultaneously to independent circuits (functions)
 or summarily for a single circuit (function), which enables the operator to directly
 control the speed of each function.
- More precise digging of slopes and trenches, especially on construction sites
- Faster cylinder speeds on production mine sites

Independent Cooling System

- The return oil cooling system is fully independent from the engine cooling system
- Cooler system temperatures extend component life

Boom Float

- During boom lowering, the float feature reduces engine demand
- Regeneration of boom oil increases energy efficiency

Serviceability

- Reduced load factors and efficiency gains are the basis for longer component life expectancies
- Hydraulic value block is mounted on the boom, providing easier access for service



ADVANCED HYDRAULIC SYSTEM

- No excess oil flow
- No excess high pressure oil
- Lower hydraulic oil temperatures
- · Less cooling required



ADVANTAGES

- Fuel Savings
- Performance
- Energy efficiency
- Component life
- Hydraulic Pump Utilization

Consistent Oil Cleanliness for Dependable Hydraulic System Performance

The hydraulic system design has been optimized for peak performance and reliability.

- Machine comes equipped with standard high-pressure and return oil filtration.
- A separate kidney loop provides continuous filtration and optimum oil cleanliness at all times, supporting the hydraulic system.



Independent Oil Cooling System

Efficient Oil Cooling for Extended Component Life

Protect and Extend the Life of Your Hydraulic Components and Seals

Providing an efficient means of cooling, particularly in demanding applications, our unique independent oil cooling system will extend the life of your hydraulic shovel's components.

More Efficient Oil Cooling

Our system is independent of return oil, achieving efficiency through the utilization of dedicated pumps that provide cooling capacity as needed, whether the engine is idling or under load. That means optimum oil temperature is being maintained, even while your operator waits for the next truck to load. Competitive hydraulic shovels only provide cooling when the machine is working and the engine is under load.

Additional efficiency is achieved via:

- Variable oil flow
- · Variable fan speed

Optimal Oil Temperature Maintained

Our unique independent oil cooling system ensures that system operating temperatures remain within the optimal operating viscosity range at all times.



Enhanced Control Response and Optimized Hydraulic Engine Load Management

Help your team meet productivity and performance standards with our intuitive, informative on-board electronics.

Electro-hydraulic Servo Control

• Enhanced Control Response Resulting in Increased Operator Comfort

The system relays actuating signals from the joysticks, delivering load independent and precise machine reactions that reduce operator fatigue.

• Increased Up-time

Up-time is increased as a result of simplified troubleshooting and advanced diagnostic capabilities.

• Clean and Quiet Cab Environment

No hydraulic lines are present in the cab or the cab module, ensuring a clean, odorless arrangement with less noise.

Control and Monitoring Platform (CAMP)

Reduced Control System Inventory

Streamlined system requires only two controllers for all functions (i.e., drive train and servo).

• Less Fuel Consumption

Both engine and hydraulic pumps work in optimal range of performance during the entire digging cycle, reducing fuel burn.





Sharing your commitment to safety, and driven by our commitment to Zero Harm, we work tirelessly to design the safest machines possible to protect your most important asset; your employees.

Some examples of the safety-enhancing features of the Cat 6020B Hydraulic Mining Shovel include the following:

Operator Environment

- Optimized operator situational awareness and safe machine positioning/truck-loading via class leading cab visibility.
- Safe training environment facilitated by unobstructed view of digging environment and accessibility of emergency stop button from both seat belt equipped trainer seats.
- Operator Protective Guard (Top Guard) certified cab with safety glass windshield.
- Cab equipped with emergency hammer for quick escape and ready access to emergency ladder.

Machine Access

- Safe access to shovel via retractable 45° stairway.
- Safe access to power module components from machine platform and counterweight.
- Safe movement about the machine via wide and slip-resistant walkways, limited walkway elevation changes (steps up/down), and minimized trip hazards.
- Quick exit from machine during emergency facilitated by three means of egress.

Sound Suppression

 Excellent power module and cab sound suppression system to protect operators and service personnel.

Electrical System

 Safe electrical maintenance facilitated by lockable battery isolation and starter lockout switch.

Emergency Shut-offs

 Multiple emergency stop buttons strategically located around machine for immediate engine shut-down, including a pull switch accessible from the ground.



Designed to Start Producing Almost Immediately Upon Arrival on Site

The modular design of the 6020B facilitates quick field assembly. The average assembly time in typical conditions is 14 days; however, similar assembly times were achieved with pilot machines assembled at -30° C (-22° F).

Reduced Downtime Due to Exchangeable Power Module


Our exchangeable power module, which contains the most vital machine operating systems, can be quickly removed and replaced with a spare power module to increase machine uptime.

This capability also allows for transporting of the power module away from the production area to allow service and repair in a safe, convenient, and clean environment.

Service Friendly, with Unparalleled In-class Component Accessibility

The 6020B was designed to be easily serviced and maintained:

- Exceptional component accessibility and weather protection via first-in-class and spacious walk-through power module.
- Superior swing system component accessibility via boommounted hydraulic valve block.
- Ground-level accessible service fluid fill points and jump start receptacle.
- Automatic centralized lubrication system.
- 24 hour non-stop machine operation capability.
- Extensive troubleshooting capability via hydraulic service ports.
- Streamlined maintenance and parts availability with integrated Cat components.





Customer Support

Seamless Dealer Support

Parts Available When You Want Them

Receiving 6020B parts from your local Cat dealer is streamlined through the optimized use of Cat components, integrated part numbers, and stocking of parts in local Caterpillar warehouses. Your 6020B will be supported 24 hours a day, 7 days a week, by a worldwide network of parts distribution facilities, dealer service centers, and technical training facilities to keep it up and running at peak performance levels.

A Single Source for All Service and Maintenance Needs

With the use of Cat components throughout, you can rest assured that your local Cat dealer is your most knowledgeable and trusted single source for your 6020B service and maintenance needs. Cat dealer expert technicians have the unique knowledge, experience, training, and tooling necessary to fully support your 6020B hydraulic shovel, no matter the need or where your site is located.

Continued Support throughout the Life of Your 6020B

Consistent with any piece of Cat equipment, the 6020B is designed and built to provide maximum productivity, capability and operating economy throughout its working life. To help you meet these performance levels with your 6020B, Cat dealers offer a wide range of service plans that maximize uptime and return on your investment, including:

- Preventative maintenance programs
- Diagnostic programs, such as scheduled oil sampling and technical analysis
- · Rebuild and reman options
- Customer support agreements

And although the 6020B is designed for easy operation, your Cat dealer can arrange training programs to help your operators improve productivity, increase uptime, reduce operating costs, and enhance safety.

No One Knows Your 6020B Hydraulic Shovel Better


The vast majority of Cat dealers across the globe have supported our line of hydraulic shovels for over a decade, so they are uniquely equipped to optimize the performance of your 6020B with their unmatched Cat hydraulic shovel expertise. This expertise includes a deep understanding of how the 6020B is best applied and utilized in all types of applications, so they can take your site-specific factors into account to help lower your operating and maintenance costs.





Drive System

Simple and Reliable System Supported Seamlessly



Simple and Cost-effective Single Engine Concept

When we asked you what design features you desired most from a 200 metric ton (220 short ton) size class hydraulic backhoe, a single-engine platform was a top request. We listened by designing the 6020B with a single C32 ACERT engine for reliable performance and simple and cost effective service when needed.

Reliable Cat C32 ACERT Engine

Delivering durable, reliable power that will keep your 6020B producing, the C32 ACERT has proven its ability to perform in harsh mining conditions throughout the world. Offering low operating costs, and supported 24/7 by your local Cat dealer, the C32 ACERT will help you achieve your production and profitability targets, reliably.

ACERT Technology

The development of ACERT Technology began with the search for a better way to reduce diesel engine emissions, and culminated in a revolutionary engine design breakthrough that burns fuel more precisely than ever before. Lower combustion temperatures reduce emissions and prolong the life of lighter, more power-dense engine platforms. It also varies the injection timing based on factors like engine load and speed for optimum performance under a wide range of operating conditions, including mining.

Worldwide Cat Engine Support

Our engines are only as good as the service and support that stand behind them. Highly trained and experienced service technicians at your local Cat dealership are ready with whatever you need, wherever and whenever you need it. They know the Cat C32 ACERT engine inside and out, so they can promptly diagnose issues and keep your 6020B running at peak performance.

Emissions Technology

Providing you reliable, integrated solutions.

The 6020B is offered with two variations of the C32 engine with ACERT Technology. One will meet Tier 4 Final emission standards and will be required for sale in higher regulated countries. The other option will emit equivalent to Tier 2 for lesser or non-regulated countries.

The 6020B meets Tier 4 Final emission standards using:

- ullet Cat NO_X Reduction System captures and cools a small quantity of exhaust gas, then routes it into the combustion chamber where it drives down temperatures and reduces NO_X emissions.
- Dual Diesel Oxidation Catalysts (DOCs) use a chemical process called oxidation to condition exhaust gases to meet emission standards.
- MEUITM-C Fuel System delivers increased fuel efficiency, while further reducing NO_X emissions. Ultra low sulfur diesel (ULSD) fuel and low ash oil are required.



The Tier 4 Final solution of the C32 ACERT engine has a maintenance free aftertreatment design, which uses the systems above to meet emissions standards. Designed to meet performance demands with lower cost of ownership, the primary advantages of this solution include:

Performance

- Engines optimized for low fuel consumption at 1,800 rpm and lower speeds
- Significant gains in fuel consumption delivered through collaboration of engine and machine integration
- Maximum uptime, without work interruption for regeneration, engine derate, or cold weather treatment of secondary fluid

Lower service times and costs

- Same long life to overhaul, with maintenance-free Diesel Oxidation Catalysts
- No secondary fluid or storage tanks
- No retrofit of current or purchase of new service truck to accommodate storage and delivery of secondary fluid
- No expensive special treatment in cold climate areas due to freezing point of secondary fluid
- · Easy access filters



Cat MineStar System and Technology Solutions

Evolving Your Mine for Greater Safety and Productivity

Helping You Enhance Safety and Productivity through Technology

Aimed at enhancing the productivity and profitability of your 6020B hydraulic mining shovel, we currently offer a combination of Cat MineStar System offerings and Cat hydraulic mining shovel technology solutions.

Cat MineStar System

Helping you achieve your goals for enhanced mine site safety, improved efficiency, reduced operating costs, and greater profitability, the Cat MineStar System provides the most comprehensive suite of mining technology products in the industry. It consists of a number of configurable capability sets – Fleet, Terrain, Detect, Health, and Command – that allow you to scale the system to your mine site needs. Cat MineStar System helps you manage everything from material tracking to sophisticated real-time fleet management, machine health systems, autonomous equipment, and more.

The Cat 6020B is "MineStar ready", offering MineStar Health as a fully integrated option, as well as the Fleet, Terrain, and Detect as retrofit options.

Health

Health delivers critical event-based machine condition and operating data for your entire fleet. It includes comprehensive equipment health and asset monitoring capabilities with a wide range of diagnostic, analytic and reporting tools.

• Fleet

Fleet provides real-time machine tracking, assignment and productivity management, providing a comprehensive overview of all your asset operations from anywhere in the world.

• Terrain

Terrain enables high-precision management of drilling, dragline, grading and loading operations through the use of guidance technology. It increases machine productivity and provides you real-time feedback for improved efficiency.

Detect

Detect provides equipment operators with enhanced awareness for increased site safety, using a combination of radars, an in-cab display, and multiple cameras.

Please speak to your local dealer for more information on MineStar for the 6020B.

Hydraulic Shovel Technology Solutions

• Monitoring and Diagnostic System

Enhancing diagnostic capabilities and providing detailed troubleshooting functions, our Board Control System uses sensors throughout the machine to monitor operating data, record faults, and notify the operator audibly and visually. This promotes the earliest possible detection of faults and allows for timely maintenance planning and assistance for speedy repair.











Enabling the Use of Advanced Hydraulics with an Open-loop Swing Circuit

The 6020B includes an open-loop swing circuit that interacts well with its newly designed advanced hydraulics. Utilizing patent-pending dedicated pump flow allocation technology, hydraulic pumps are allocated to individual circuits on demand, allowing all produced oil flow to be translated into cylinder motion, optimizing hydraulic efficiencies and reducing heat generation. To fully leverage the advantages of this innovative technology, the open-loop swing system was incorporated for its use of a common set of pumps to serve all functions and the flexibility it offers for utilization of hydraulic flow.

More Reliable Swing Component Life

Extending component life and ultimately improving machine uptime, our swing system includes a triple-race swing roller bearing with internal gearing connected to an automatic lubrication system.

For added reliability, all lube lines supplying the swing roller bearing are located inside the superstructure for maximum protection.

Tracks Designed for High-impact and High-travel Applications, Like Mining and Heavy Construction

- Cat exclusive Positive Pin Retention 2 (PPR2) Track design resists pin walking and link cracking for reliable sealing and maximum track life.
- Resists end-play generation and link movement on the pin
- Tightly controls seal motion for long internal pin/bushing wear life
- Resists fatigue and crack formation with redesigned, stronger track links

Better Wear of Undercarriage Components

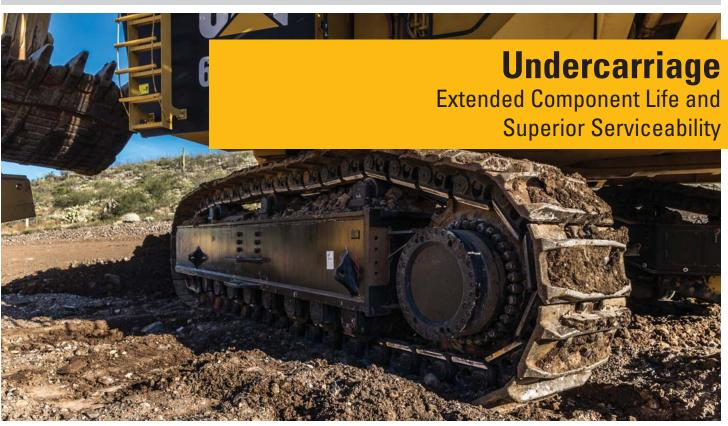
- Even idler slide wear and extended component life result from the floating push tube.
- Low wear drive system via induction hardened and high quantity of sprocket teeth.
- Optional rough terrain undercarriage protection kit available to further protect undercarriage components from harsh ground conditions.

Superior Serviceability

- The 6020B's automatic track tensioning system is a simplified design that requires no manual adjustment.
- Service simplified by externally serviceable break.
- PPR2 Tracks are easily serviced with a master joint. Allows for easy removal and installation of undercarriage.

Reliable Crawler Performance

- Eliminates unnecessary wear and assists in easier track tensioning via three carrier rollers.
- Exceptional track guidance via standard track guides the entire length of the crawler.
- Travel motors and gearboxes are well protected by robust steel covers.



Cat Buckets and Ground Engaging Tools Improved Productivity, Operational Efficiency, and Serviceability







Cat Buckets Increase Productivity

Cat buckets are designed to match your Cat 6020B mining shovel, providing optimum payload and machine efficiency while protecting your investment. Bucket wear surfaces are armored with replaceable wear materials to extend the life of your bucket. Cat buckets are easy to rebuild, with all parts available through your Cat dealer. Trust Cat to give you long service life without adding excessive weight.

Key Features:

- Sized to match the 6020B mining shovel and your application
- Cat G.E.T. systems
- Various wear packages available to meet your site-specific requirements

G.E.T. Quality and Performance Made Easy

Increase your operational efficiency and productivity with hammerless Cat G.E.T. designed specifically for the 6020B hydraulic mining shovel. By designing our own G.E.T., we are able to take a production focus, rather than a component focus, to optimize performance across the entire machine. And like all Cat G.E.T., it is fully supported by your local Cat dealer.

- Simple: No special tools required for Removal & Install
- Fast: One turn to lock and unlock
- Safe: No hammer required to service the lip system
- Options: Four tip shapes to optimize your production



Large and Robust Structures Designed and Fabricated to Withstand Your Toughest Digging Conditions

To extend service life and ensure that your 6020B keeps producing, our structures are designed for durability and dependability. Extended performance in the harsh digging conditions you face daily is accomplished through selection of high-strength steels and rugged castings, joined and thermally stress-relieved to create a reliable external shell.

- · Manufactured from high-strength steel for durability.
- Full penetration, profiled and ground welds at critical junctures.
- MT, UT, and X-ray inspections on select welds ensure quality.

Reliable Front Attachment Structures

The 6020B boom and stick utilize high-strength steel and rugged castings that are joined and thermally stress relieved for optimum structural life.

- · Heavy castings at all pivot points.
- Single-plate side walls.
- Better flow of forces and less welding seams, as top chords are made of one bend plate.
- Entire boom and stick are stress relieved after welding for maximized reliability.
- Extensive use of Finite Element Analysis (FEA).

Fully Tested and Validated

All 6020B structures have been fully tested and validated at our state-of-the-art proving ground in Tucson, AZ (U.S.A.).



Loading/Hauling Efficiency

Move More Material with Optimal Pass Match Pairings

Achieve Targeted Loading/Hauling Production with Perfectly Paired Cat Hydraulic Shovels and Mining Trucks

For full truck payloads with minimum loading time, an efficient loading/hauling system begins with an optimized equipment match. Cat hydraulic shovels are matched with Cat mining trucks to maximize volume of material moved at the lowest operating cost per ton.

The 6020B was designed to be an optimal pass-match with our popular 777 Series off-highway truck. It is also capable of pairing with the 785 Series mining truck, where applicable.

6020B Pass Match with Cat Off-highway/Mining Trucks

	775G	777G/777F/777D	785D/785C
	65 tonne (72 ton)	91 tonne (100 ton)	136 tonne (150 ton)
6020B	3	4-5	6-7

Expanded Offerings with Specialty Solutions

Power and Precision to Create Solutions beyond the Core.



Flexible offerings accommodate various specialty front arrangements and the capability to work in mobile or fixed applications. With industry leading tool carrying capacity and reliability, HMS Specialty Solutions are ideally positioned to move more material at a lower cost and maximize profitability.

Versatile in nature, shovel solutions:

- are designed with safety as top priority
- have a proven durability you can rely on
- are supported by an unparalleled network of dealers
- are protected by Caterpillar's standard warranty

Frontless Shovel Arrangements

Frontless shovel arrangements integrated with non-standard front attachments, work tools, and technology can create optimized solutions for various high power applications.

- In addition to the base carrier, solutions generally include Caterpillar cylinders, components and worktools.
- Common applications best served with these solutions include long reach, rock placement or removal, bulk material handling, and demolition.

Upper Only Arrangements for Fixed Installations

Upper only arrangements integrated with non-standard front attachments can be fixed or pedestal mounted to create mechanical dredging and bulk material handling solutions.

• The standard carbody can be integrated as a structural mounting platform and be supplied with or without the swing system.

Undercarriage and Track Arrangements

Mobile undercarriage options provide efficient hydraulic power in track arrangements or complete mobile platforms to support loads over 170 tonnes (187 tons). Solutions include: complete undercarriage or individual components (carbody, track sides, or ring gear).

- Inhouse performance analysis ensures solution is sized appropriately for application and payload.
- Durable and designed for long life, components are easier to assemble and field install.
- Common solutions best served with undercarriage or track arrangements include, but are not limited to, conveyors and crushers.









Identify the task and tool.

We have the rest.

Problem Solved.



Meeting the needs of today without compromising the needs of tomorrow is the goal for all Cat machinery. The commitment to helping you operate safely and sustainably is affirmed in the design of the 6020B hydraulic mining shovel.

Cat 6020B Sustainability

Rebuilds

Decrease your energy use and material consumption with a machine design that facilitates rebuilding.

Service

Ground-level accessible service fluid fill points ensure fast, easy, and secure replenishment of machine fluids.

Sound Levels

Reduced operator and spectator sound levels result in less impact on the communities where they operate. The 6020B provides sound suppression on its power module to keep spectator sound levels low, and provides a sound suppressed cab for an extremely quiet working environment for the operator.

• Component Life

The 6020B's automatic centralized lubrication system maintains the proper grease lubrication on working surfaces, significantly extending component life.

General Data		
Operating Weight	230 tonnes	254 tons
Engine Output SAE J1995	778 kW	1,043 hp
Standard Bucket Capacity	12 m³	15.7 yd³

Operating Weight – Backhoe		
Standard Track Pads	800 mm	2 ft 7 in
Operating Weight	230 200 kg	507,500 lb
Ground Pressure	22 N/cm ²	31.9 psi

Diesei Engine (Her 4 Final)		
Make and Model	Cat C32 AC	ERT
Rated Speed	1,800 min ⁻¹	1,800 rpm
Gross Power – SAE J1995	771 kW	1,033 hp
Net Power – SAE J1349	761 kW	1,019 hp
Net Power – ISO 9249	764 kW	1,024 hp
No. of Cylinders	12	
Bore	145 mm	5.71 in
Stroke	162 mm	6.38 in
Displacement	32 L	1,959 in ³
Aspiration	Turbocharged and air-to-air aftercooled	
Maximum Altitude without Deration	2925 m above sea lev	9,600 ft vel (a.s.l.)
Alternator	275A	
Fuel Tank Capacity	3600 L	951 U.S. gal

- Meets Tier 4 Final and Stage V emissions standards
- Cat NO_x reduction system

Discol Engine /Tier / Final

- Dual Diesel Oxidation Catalysts (DOCs)
- MEUITM-C fuel system
- Hydraulically driven radiator fan with variable electronically controlled fan speed
- Micro processed engine management
- · Heavy-duty air filters
- Two-stage fuel filter
- Additional high-capacity water separator including electric priming pump
- Large fuel tank allows for 24 hour machine operation

Diesel Engine (Equivalent to Tier 2)		
Make and Model	Cat C32 AC	ERT
Rated Speed	1800 min ⁻¹	1,800 rpm
Gross Power – SAE J1995	776 kW	1,040 hp
Net Power – SAE J1349	770 kW	1,032 hp
Net Power – ISO 9249	774 kW	1,037 hp
No. of Cylinders	12	
Bore	145 mm	5.71 in
Stroke	162 mm	6.38 in
Displacement	32 L	1,959 in ³
Aspiration	Turbocharged and air-to-air aftercooled	
Maximum Altitude without Deration	3622 m above sea lev	11,884 ft vel (a.s.l.)
Alternator	275A	
Fuel Tank Capacity	3600 L	951 U.S. gal

- Meets China Nonroad Stage III emissions standards, equivalent to Tier 2
- Hydraulically driven radiator fan with variable electronically controlled fan speed
- Micro processed engine management
- Heavy-duty air filters
- Two-stage fuel filter
- Additional high-capacity water separator including electric priming pump
- Large fuel tank allows for 24 hour machine operation

Electrical System	
System Voltage	24V
Batteries (12V each)	6 × 210 Ah
In Series/Parallel Installation	630 Ah – 24V
Battery isolation relays	manual lockable disconnect switch and automatic disconnect relay

- Emergency stop buttons inside cab, accessible from all seating locations, and engine module
- Additional ground-level emergency stop
- 9 LED high-brightness working flood lights
- 7 for working area
- 2 for rear end
- 2 LED high-brightness access flood lights
- 7 LED service lights
- 1 beacon lamp on cab roof

Hydraulic System with Electronic Pump Management

Main Pumps	$6 \times \text{variable}$	swash
_	plate pumps	
Maximum Total Oil Flow	2350 L/min	621 U.S. gal/min
Maximum Swing Oil Flow	783 L/min	216 U.S.
		gal/min
Maximum Pressure, Attachment	310 bar	4,495 psi
Maximum Pressure, Travel	310 bar	4,495 psi
Maximum Pressure, Swing		
Acceleration	310 bar	4,495 psi
Deceleration	350 bar	5,080 psi
Total Volume of Hydraulic Oil	3500 L	925 U.S. gal
Hydraulic Tank Capacity	2800 L	740 U.S. gal

- Electronic pump management contains:
- Electronic load limit control
- Dedicated circuit pump allocation
- Automatic return of main pumps to zero flow
- Automatic rpm reduction of engine speed during working breaks
- Reduced oil flow of main pumps at high hydraulic oil temperature and at high engine temperature
- Pressure cut-off function for all main pumps
- Cooling of pump transmission gear oil
- Filters:
- Full-flow high-pressure filters (100 μm) for main pumps, installed directly behind each pump
- Full-flow filters (10 μm) for complete return circuit
- Full-flow filters (10 μm) for cooling return circuit
- Pressure filters (6 μm) for servo circuit
- Transmission oil filter (40 μm)

Hydraulic Oil Cooling			
Oil Flow of Cooling Pumps	800 L/min	211 U.S. gal/min	
Diameter of Fan	1500 mm	4 ft 11 in	

- Cooling system fully independent of all main circuits, i.e. controlled cooling capacity available whenever engine is running
- Variable electronically controlled flow of oil through cooler and fan speed
- Superior cooling efficiency to ensure optimum oil temperature

Swing System	
Swing Drives	2 compact planetary transmissions with axial piston motors
Parking Brake	Wet multiple-disc brake, spring-loaded/hydraulically released
Maximum Swing Speed	4.9 rpm
Swing Ring	Triple-race roller bearing with sealed internal gearing

- Open swing circuit with auto slow down when joysticks in neutral
- All slew ring raceways and grease tub for internal gearing supplied by automatic, central lubrication system

Centralized Service Area

Centralized service area accessible from ground level.

- Equipped with:
- Quick couplings for:
 - Diesel fuel
 - Engine coolant
 - Pump transmission gear oil
 - Engine oil (oil pan)
 - Hydraulic oil
- · Cat jump-start socket
- · Indicator light for hydraulic tank full

Undercarriage			
Travel Speed (2 Stages):			
1st Stage (maximum)	1.1 km/h	0.68 mph	
2nd Stage (maximum)	2.4 km/h	1.49 mph	
Maximum Tractive Force	1183 kN	265,860 lbf	
Gradeability of Travel Drives	Approximately 54%		
Track Pads (each side)	45		
Bottom Rollers (each side)	8		
Support Rollers (each side)	3		
Travel Drives (each side)	1 planetary transmission with 2 two-stage axial piston motors		
Parking Brakes	Wet multiple disc brake, spring loaded/hydraulically released		

- · Forged double-grouser track pads
- Chain links connected by hardened pins and bushings
- All running surfaces of sprockets, idlers, rollers and track chain links hardened
- Fully hydraulic self-adjusting track tensioning system with
- Automatic hydraulic retarder valve to prevent overspeed on downhill travel
- · Audible travel alarm

Operator's Cab		
Operator's Eye Level (approximate)	5.5 m	18 ft 1 in
Internal Dimensions of Cab:		
Length	2230 mm	7 ft 4 in
Width	1625 mm	5 ft 4 in
Height	2070 mm	9 ft 9 in

- Large cab floor window with removable grating for easy cleaning
- Pneumatically cushioned and multi-adjustable operator seat with lumbar support, safety belt, head- and armrests
- Safety switch in operator's seat for automatic motion shutdown
- Joystick integrated in adjustable seat armrest
- Full sized trainer seat with safety belt and work table
- Auxiliary fold-away seat with safety belt for 3rd person
- Operator Protective Guard (rock guard; approved according to ISO 10262:1998 [Top Guard]) compliant
- Windshield with parallel intermittent wiper/washer
- Roller blinds
- New Board Control System (BCS): Electronic monitoring, data logging and diagnostic system for vital signs and service data of engines, hydraulic and lubrication system, featuring:
- Robust instrument panel including large (254 mm/10 in) color touch screen
- On-screen troubleshooting assistance
- Graphical data logging
- Fault memory capabilities
- USB, Lan (TCP/IP) and CAN BUS interfaces for data export
- Machine access via retractable access stairway, stairway angle approximately 45°, hydraulically operated
- Additional emergency ladder in close proximity to emergency escape window

Automatic Lubrication System

Capacity of Grease Barrel 205 L 54 U.S. gal

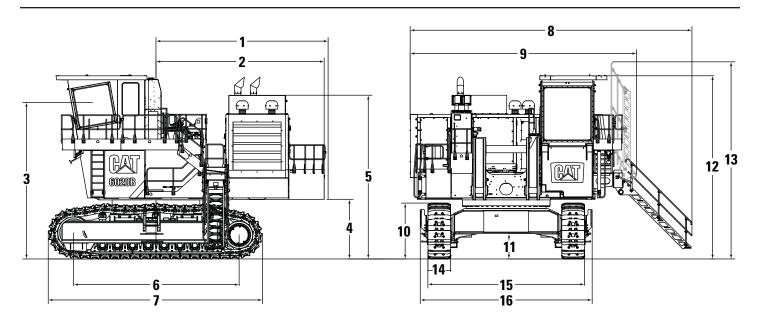
- Single-circuit progressive system with hydraulically driven heavyduty pump and electronic time control
- Grease supplied to swing roller bearing, all pivot points of attachment, and swing gearbox bearing
- System condition and failures displayed by Board Control System

Attachment

- Boom and stick torsion-resistant with welded box design
- High-tensile steel with solid steel castings at pivot areas
- Boom and stick stress-relieved after welding
- Catwalks with rails at boom
- Float valve for boom down function
- Buckets equipped with:
- Special liner material covering main wear areas inside and outside
- Lip shrouds
- Wing shrouds
- Heel shrouds

Dimensions

All dimensions are approximate.

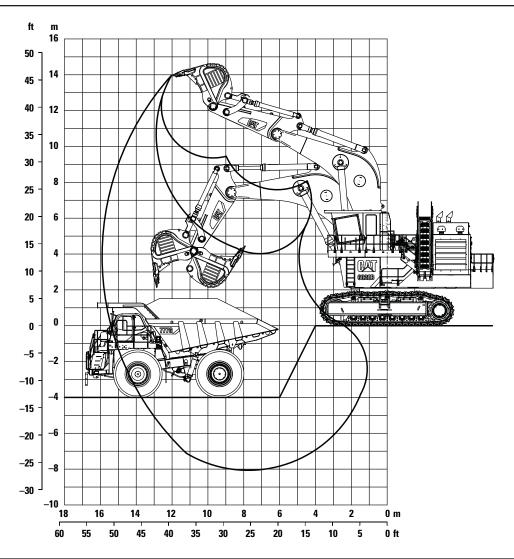


1	6045 mm	19 ft 10 in
2	5905 mm	19 ft 4 in
3	5500 mm	17 ft 11 in
4	2095 mm	6 ft 10 in
5	5750 mm	18 ft 10 in
6	5810 mm	19 ft 1 in
7	7520 mm	24 ft 8 in
8	9900 mm	32 ft 6 in

9	7955 mm	26 ft 1 in
10	1960 mm	6 ft 5 in
11	890 mm	2 ft 11 in
12	6430 mm	21 ft 1 in
13	6920 mm	22 ft 8 in
14	800 mm	2 ft 7 in
15	5500 mm	18 ft 1 in
16	6040 mm	19 ft 10 in

Working Range – Backhoe Attachment (BH)

All dimensions are approximate.



Boom	8.7 m	28 ft 7 in
Stick	3.9 m	12 ft 10 in
Digging Forces (ISO)		
Maximum Tearout Force	650 kN	146,125 lb
Maximum Breakout Force	730 kN	164,050 lb

Working Range		
Maximum Digging Depth	8.1 m	26 ft 7 in
Maximum Digging Reach	15.9 m	52 ft 2 in
Maximum Digging Height	13.9 m	45 ft 7 in

Backhoes									
Type	Iron Or	e Bucket	Heavy Ro	ck Bucket	Standard F	Rock Bucket	Light Mate	erial Bucket	
G.E.T. System	Car	t C85	Cat C85		Cat C85		Cat C70		
Capacity Heaped 1:1 (ISO 7451)	9.0 m ³	11.8 yd³	11.0 m ³	14.4 yd³	12.0 m ³	15.7 yd³	13.7 m ³	17.9 yd³	
Total Width	2826 mm	9 ft 3 in	3450 mm	11 ft 4 in	3450 mm	11 ft 4 in	3450 mm	11 ft 4 in	
Inner Width	2376 mm	7 ft 10 in	3000 mm	9 ft 10 in	3000 mm	9 ft 10 in	3000 mm	9 ft 10 in	
Number of Teeth	5			6		6		6	
Weight in Standard Configuration	10 850 kg	23,920 lb	12 330 kg	27,180 lb	12 740 kg	28,090 lb	12 630 kg	27,840 lb	
Maximum Material Density (loose)	2.6 t/m ³	4,380 lb/yd ³	2.0 t/m ³	3,370 lb/yd ³	1.8 t/m ³	3,030 lb/yd³	1.65 t/m ³	2,780 lb/yd ³	

6020B Optional Equipment

Optional Equipment

Optional equipment may vary. Consult your Cat dealer for details.

SUPERSTRUCTURE

- Cold-weather package
- Lube fast fill port

CAB

- Redundant HVAC system
- Camera system
- Cat MineStar Health ready

UNDERCARRIAGE

- Rough terrain undercarriage protection kit including belly plate and rear plumbing guard
- Dirt scraper on swivel connection
- Track pad width 1000 mm (3 ft 3 in)

ATTACHMENT

• LED work lights on boom

BUCKETS

• Additional buckets available, based on application, through your local Cat dealer

For more complete information on Cat products, dealer services, and industry solutions, visit us on the web at **www.cat.com**

© 2018 Caterpillar All rights reserved

Materials and specifications are subject to change without notice. Featured machines in photos may include additional equipment. See your Cat dealer for available options.

CAT, CATERPILLAR, SAFETY.CAT.COM, their respective logos, "Caterpillar Yellow" and the "Power Edge" trade dress, as well as corporate and product identity used herein, are trademarks of Caterpillar and may not be used without permission.

AEHQ7364-04 (06-2018) Replaces AEHQ7364-03

