
Electric Powered Towing Tractor CBT/CBTY Series





$400~and~450~kg~\scriptscriptstyle{(3,920~to~4,410~N)}$

MAIN VEHICLE SPECIFICATIONS

Manufacturer			TOYOTA	TOYOTA	TOYOTA	
Model				CBT4	СВТ6	CBTY4
Power Type				Battery	Battery	Battery
Operator Position				Rider Seated	Rider Seated	Stand on
Tire Type Front/Rear			Pneumatic	Pneumatic	Pneumatic	
Wheels (x = driven) Front/Rear			2/2x	2/2x	2/2x	
Maximum Drawbar Pull 3-Minute Ratings		N (kg)	3920 (400)	4410 (450)	3920 (400)	
Rated Drawbar Pull (Towing Capacity) 6		60-Minute Ratings	N (kg)	980 (100)	1470 (150)	980 (100)
Towed Weight 60-Min		60-Minute Ratings	kg	4000	6000	4000
Travel Speeds		No Load	km/h	13.5	18	13.5
		w/ Load	km/h	9 w/2 ton	13 w/3 ton	9 w/2 ton
Gradeability * No Load 3-Minute Ratings		No Load 3-Minute Ratings	% (tanθ)	36	32	36
Overall Length		w/ Hitch	mm	2020	2020	1755
		w/o Hitch	mm	1880	1880	1615
Front Overhang		mm	160	160	235	
Rear Overhang		mm	360	360	240	
Overall Width		mm	965	965	965	
Overall Height			mm	1250	1250	1185
Turning Radius (Outside)			mm	1775	1775	1600
Hitch Length			mm	140	140	140
Height of Hitch			mm	305	305	305
Wheelbase		mm	1360	1360	1140	
Tread		Front	mm	260	260	260
		Rear	mm	790	790	790
Underclearance	Center of Wheelbase		mm	80	80	75
Floor Height		mm	330	330	200	
	w/ Battery		kg	980	1055	975
Total Weight	Without Battery		kg	560	585	625
Weight Distribution	!	Front	kg	330	360	290
(With STD Battery)		Rear	kg	650	695	685
Tires	Number	Front/Rear		2/2	2/2	2/2
	Size	Front		3.50-5-6PR (I)	3.50-5-6PR (I)	3.50-5-6PR (I)
		Rear		4.00-8-6PR (I)	4.00-8-6PR (I)	4.00-8-6PR (I)
Brake	Service (Foot)			Hydraulic	Hydraulic	Hydraulic
	Parking			Hand	Hand	Foot
Battery	Voltage/Capacity (5-Hour Ratings)	STD	V/AH	48/210	48/280	48/160
	Weight (STD Capacity Type)		kg	430	470	350
Electric Motor	Drive		kW	2.6	4.9	2.6
Control Type	ntrol Type Drive			Transistor chopper	Transistor chopper	Transistor chopper

NOTE: * Computed values.

TOWED WEIGHT

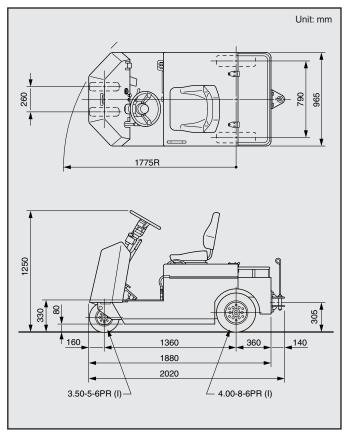
Unit: kg

Model		60-Minute Rating			
Surface Condition (Dry Even Concrete)		CBT4	CBT6	СВТҮ4	
Level Road		4000	6000	4000	
	1°	1900	3000	1900	
Grada (Dagraga)	2°	1000	1800	1000	
Grade (Degrees)	3°	500	1100	500	
	4°	200	600	200	

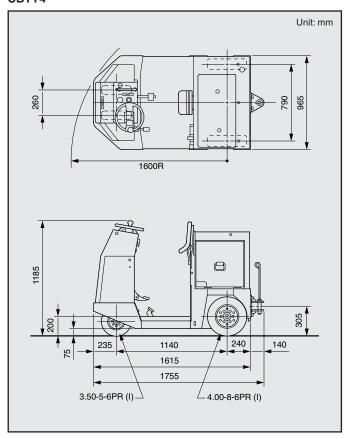
CBT4.6 CBTY4

DIMENSIONAL DRAWINGS

CBT4.6



CBTY4



STANDARD EQUIPMENT

CBT4.6

- Headlights
- Battery capacity indicator
- Hour meter
- Electric horn
- Buck-up buzzer wiring
- Non-slip sheet
- Seat
- Rear drawbar
- Battery hood damper
- Dual-action parking brake
- Pneumatic tire
- Truck bed

CBTY4

- Headlights
- Battery capacity indicator
- Hour meter
- Electric horn
- Buck-up buzzer wiring
- Non-slip sheet
- Rear drawbar
- Foot-operated parking brake
- Pneumatic tire

Availability and specifications are determined regionally and are subject to change without notice. Please consult your Toyota representative for details.

This brochure is printed on recycled paper with soy ink.

All rights reserved by Toyota Industries Corporation.

